



- No need for a chimney
- No carbon monoxide
- Non-flammable
- Environmentally friendly
- Flame is cold and is safe
- Choose from 7 different flame colors
- Manufacturer's 3 years warranty
- Safe for families with children and pets
- Easy to use: uses tap water to generate steam and operates with minimal electricity.

**3D** Steam Fireplaces - the best solution for any home or business where there is no chimney. It is especially suitable for families with young children, where there is a risk of children burning themselves with an open flame.

The **3D** steam fireplace creates a very impressive effect that resembles a real flame.







No ventilatsion required

Safe



Works with tap water

# Natural and colored flames

### Standard 7 colors change:

- Blue
- Green
- Red
- Orange
- Purple
- Light Blue
- Yellow











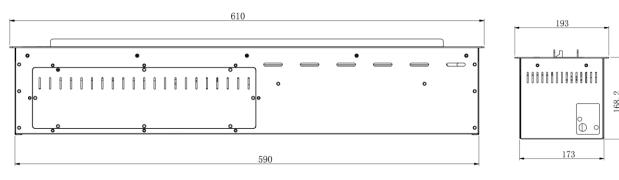


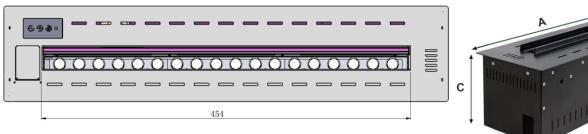
# Model-WT 24

## **Burner Specifications**

- #304 stainless steel material
- Enable to connect with water tap directly
- Automatic filling function

Size	A (in)	B (in)	C (in)
WT24	24	7.6	6.6
Size	A (cm)	B (cm)	C (cm)
			- ( - /





## Standard Feature



- 7 Color Change
- 2.4G Wireless Remote control function

## **Optional Feature**



- Control fireplace from APP
- Compatible with google /Alexa to make it voice enabled
- Integrate with smart home system (Lutron, Creston, KNX,etc)

## Model-WT 24


#### **ALL YOU NEED IS WATER**

The only fuel you need is water. Tap into the beauty of realistic flames in a totally unique fire. Use pure water vapor to simulate dancing fl ames with zero heat or fuels. The tank and integrated pump allow for up to 50 hours of run time. Enjoy the glow of natural orange flames ,choose from over 30 brilliant shades of colored flames.

#### **UP TO 50 HOURS RUN TIME**

## Waterproof LED Strip Light

LED strips to use 50% less energy than traditional fluorescent, incandescent, and halogen lights. Full control over the color.



With automatic filling funtion, the fireplace will allow for a repeatable, reliable and consistent fill with each cycle based on volume. Quick and set your hand free

#### **REFILLING SYSTEM**

# Model-WT 24

## **Burner Specifications**

Tank Capacity	2 liters	Electrical Connection	AC100-240v Current :1-6A
Run Time	18-24 hours	Working Frequency	50-60 Hz.
Weight	21Kgs 46.3 lbs	Flue	Not required
Application	For indoor use only	Flame Color	7 Colors – Waterplace

#### **Cavity Measurements -- Site-Built Enclosures**

